


J-DRAIN WWW



(317) 346-4110 www.drainagesolutionsinc.com

Prefabricated Drainage Composites



APPLICATIONS

RETAINING WALLS

PLAZA DECKS

PLANTERS & GREENROOFS

UNDER SLABS

BRIDGE ABUTMENTS

J-DRAIN 300/302/1000

J-DRAIN 300, 302, & 1000 consists of an HDPE geonet drainage core with a filter fabric bonded to one or both sides. The geonet drainage core is virtually crush proof, yet flexible enough to conform to irregular surfaces. Due to the crush proof nature, geonet drainage composites can be used in the most extreme cases with heavy loads and/or heavy vehicular traffic.

J-DRAIN®300

Consists of a heavy duty high density polyethylene geonet drainage core with its ridges heat fused to a layer of non-woven filter fabric. The filter fabric retains soil or sand particles as well as freshly placed concrete or grout, allowing filtered water to pass through to the drainage core. **J-DRAIN 300** provides drainage from one side only.

J-DRAIN®302

Identical to **J-DRAIN 300** in physical properties with the addition of a layer of filter fabric to the back side providing drainage and filtration from both sides.

J-DRAIN 1000

Identical to **J-DRAIN 300** in physical properties with the addition of a layer of heavy duty grey fabric bonded to the back side providing protection and cushion for waterproofing systems requiring a protection layer.

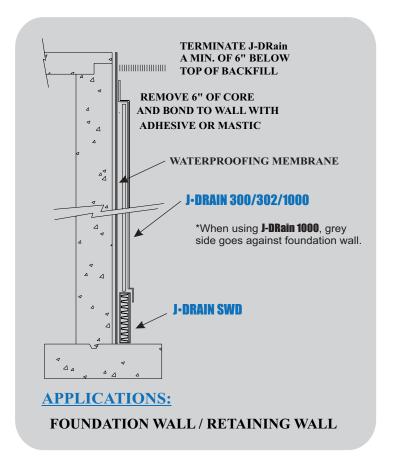
info@j-drain.com www.j-drain.com

JDR Enterprises, Inc.

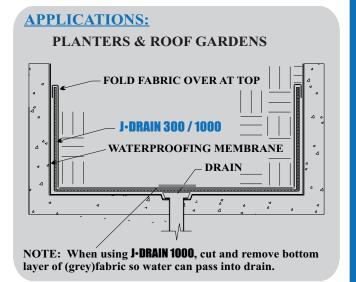
292 S. Main St., Suite 200 Alpharetta, GA 30009 (800) 843-7569 (770) 442-1461 Fax: (770) 664-7951



Prefabricated Drainage Composites



PLAZA DECKS & SPLIT SLABS WITH VEHICULAR TRAFFIC DRAIN 1000 DRAIN DRAIN DRAIN



Physical Properties

Core				Fabric		
Compressive Strength (ASTM D-1621)			40,000 psf (1,915 kNm²)		300 / 302 (2 sides) / 1000 (front)	1000 (grey back)
Thickness			.25 in.	Flow	140 gal/min/ft²	110 gal/min/ft²
(ASTM D-1777)			(6.35 mm)	(ASTM D-4491)	(5704 L/min/m²)	(4481 L/min/m²)
Flow (Hydraulic gradient =1)			3.5 g/min/ft	CBR Puncture	250 lbs.	450 lbs.
(ASTM D-4716)			(106 L/min/m)	(ASTM D-6241)	(1.113 kN)	(2.0 kN)
Roll Width	300 4 ft (1.22 m)	302 4 ft (1.22m)	1000 4 ft (1.22m)	AOS (EOS)	70 U.S. Sieve (.212 mm)	80 U.S. Sieve (.18 mm)
Roll Length	75 ft (22.86m)	75 ft (22.86m)	50 ft (15.24m)	Grab Tensile	100 lbs.	160 lbs.
Roll Weight	70 lbs.	80 lbs.	55 lbs.	(ASTM D-4632)	(.445 kN)	(.712 kN)

The information contained herein is believed by JDR Enterprises, Inc. to be accurate and is offered solely for the customer's consideration, investigation and verification. Determination of suitability for use is the responsibility of the user. JDR's Limitiations, Limited Warranty, & Disclaimer along with Standard Terms & Conditions apply. See www,-l-drain.com for more info. Limitations: J-DRain is resistant to chemicals in normal soil environments. However, some reagents may affect the performance of J-DRain. A JDR representative should be contacted for further information to determine the suitability of use of J-DRain in unusual soil environments. J-DRain should be limited to its exposure to ultra-violet sunlight. J-DRain should be backfilled or covered within seven days of installation. <u>Disclaimer:</u> All information, drawings and specifications are based on the latest published information at the time of printing. JDR reserves the right to make changes due to manufacturing improvements and engineering at any time. All physical properties are minimum average roll values (MARV). Standard variations of 10% in mechanical properties and 15% in hydraulic properties are normal.

info@j-drain.com www.j-drain.com



292 S. Main St., Suite 200 Alpharetta, GA 30009 (800) 843-7569 (770) 442-1461 Fax: (770) 664-7951