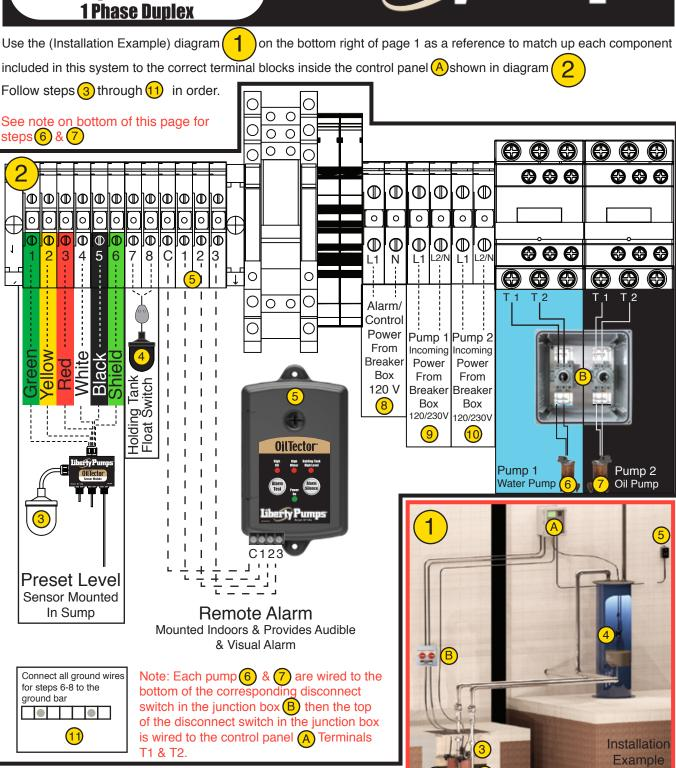
OilTector Quick Start 1 Phase Bunley Liberty Pumps*





Page 1 of 3
Manual 6965000A
DWG# 6965000A



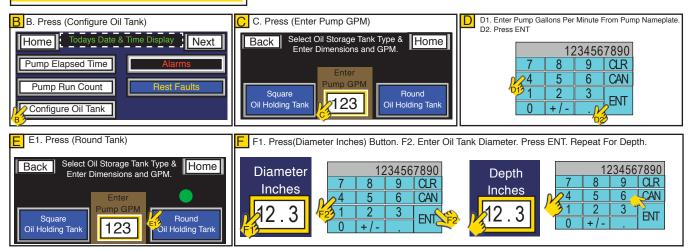
OilTector® Quick Start 1 Phase Duplex

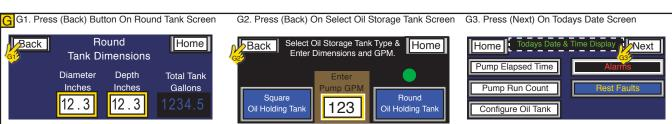


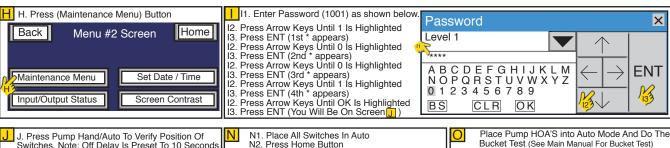
OUICK START

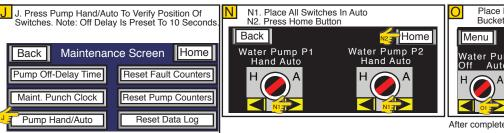
USE PAGE 2 FOR ROUND SHAPED HOLDING TANKS (Follow Steps A-O)
USE PAGE 3 FOR RECTANGLE OR SOUARE SHAPED HOLDING TANKS (Follow Steps A-O)

A.Turn On Power To The Control Panel











After completeing step o you have finished the quick start and are on the Home Screen

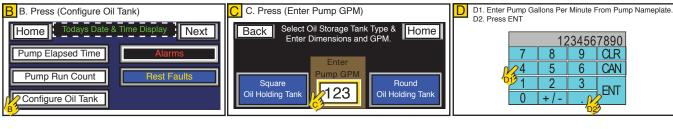
Back Will Always Take You To The Previous Screen
Home Will Always Take You To The Home Screen

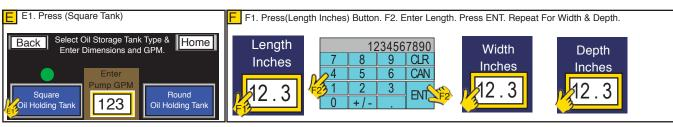
Page 2 of 3 Manual 6965000A DWG# 6965000A

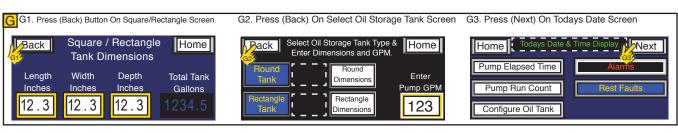


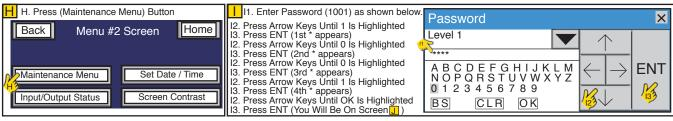
OUICK START - FOLLOW STEPS A-O IF USING A SOUARE OR RECTANGLE TANK

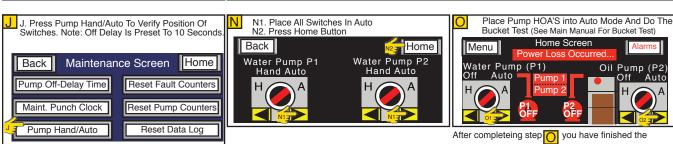
A.Turn On Power To The Control Panel











Back Will Always Take You To The Previous Screen
Home Will Always Take You To The Home Screen

Page 3 of 3 Manual 6965000A DWG# 6965000A

quick start and are on the Home Screen