CATCH BASINS



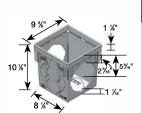
(317)346-4110

DRAINAGE www.drainagesolutionsinc.com solutions, inc

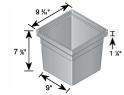
9" Catch Basin Series



Part No.	Description	Color	Pkg. Qty.	Wt. Ea. (Ibs.)	Product Class	Specifications
900FF	9" Catch Basin Filter	Blue Frame/ Black Bag	8	0.06	10ND	Polypropylene Frame Fabric is non-woven
	Compatible with these basins: 900, 900-4 and 916 NDS Catch Basins, Risers and Kits					geotextile 956 PM/SF.



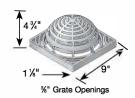
Part No.	Description	Color	Pkg. Qty.	Wt. Ea. (Ibs.)	Product Class	Specifications
900BLKIT	9" x 9" Catch Basin Kit	Black Grate	4	4.90	10ND	9" x 9" tapered Catch
900GRKIT	9" x 9" Catch Basin Kit	Green Grate	4	4.90	10ND	Basin. Polypropylene.
900KITDISP	9" x 9" Catch Basin Kits in Display Box	Blk/Grn Grates	8	39.2	10ND	Kits include 2-opening Catch Basin, Grate,
900	9" x 9" Catch Basin 2-opening	Black	4	2.18	10ND	Screws, 2 Outlets and 1 Plug.
900-4	9" x 9" Catch Basin 4-opening	Black	4	2.00	10ND	DISP includes 4 kits with
	Requires either #1206, #1242, #1243, #1245 or #1266 Universal Outlet to connect pipe to basin. (see page 35)					black grates and 4 green



Part No	Description	Color	Pkg. Qty.	Wt. Ea. (lbs.)	Product Class	Specifications
916	9" x 9" Catch Basin Riser	Black	4	1.75	10ND	6" Riser for 9" x 9 Catch Basin, Styrene,
	Use with 9" x 9" Catch Basin Series. Stacks of Can be cut to size.	Use with 9" x 9" Catch Basin Series. Stacks on top of 9" catch basins to add up to 6" to top of basin. Can be cut to size.				



Part No.	Description	Color	Pkg. Qty.	Wt. Ea. (lbs.)	Product Class	Specifications		
900DSG	9" x 9" Downspout Defender Grate	Black	4	0.8	10ND	9" x 9" Downspout Grate,		
	Receives downspouts from 2" to 4" round or square Fits all NDS 9" square Catch Basins, Risers and Low	Structural Foam Polyolefin with UV inhibitors. 146 GPM.						
900DSGKIT	9" x 9" Low-Profile Downspout Kit	Black	4	2.25	10ND	Kit includes 9" Downspout Defender Grate, 930 low-		
	Receives downspouts from 2" to 4" round or square. Fits 3" & 4" Corrugated Pipe, 3" & 4" Sewer and Drain Pipe, 4" Sewer and Drain Fittings, 4" Schedule 40 Pipe, and 3" & 4" Triple Wall Pipe.					profile adapter and 1243 outlet adapter. 146 GPM.		



Part No.	Description		-	Wt. Ea. (lbs.)	Product Class	Specifications			
981 991	9" x 9" Atrium Grate 9" x 9" Atrium Grate	Black Green	6	0.87 0.87	10ND 10ND	9" Structural Foam Polyolefin Dome Atrium Grate with UV inhibitor.			
	Use with 9"x 9" Catch Basin Series.					Open surface area 31.50 square inches. 96.36 GPM.			



Part No.	Description	Color	Pkg. Qty.	Wt. Ea. (lbs.)	Product Class	Specifications
980	9" Square Grate	Black	8	1.50	10ND	9" Square Structural Foam Polyolefin Grate with UV inhibitor. Open surface area 37.49 square inches. 114.69 GPM.
990	9" Square Grate	Green	8	1.50	10ND	
999	9" Square Grate	Gray	8	1.50	10ND	
999S	9" Square Grate	Sand	8	1.50	10ND	
	Use with 9" x 9" Catch Basin Series. NDS #980, 990, 999, 999S: Class A Load Rated. ADA Compliant. NDS #930B: Class B Load Rated. (see page 79). ADA Compliant.					