The Model S3 hydrant is designed for use anywhere potable water is required.

Unlike conventional hydrants which drain the water into the ground, the Model S3 employs a reservoir below frost line to contain the water. The hydrant is completely sealed to prevent surface and ground water from entering reservoir or service line. The valve, with it's unique venturi design, removes the stored water along with the water being used.

The Model S3 is equipped with a diverter spout, which allows the hydrant to be operated independently from the backflow preventer. When the hydrant is to be used with a hose, the diverter sleeve is pulled down during flow and water is automatically diverted to the backflow preventer hose connection. The diverter will work with or without a hose attached to the backflow preventer and will automatically release any time the hydrant is shut off.

An important feature of the S3 is easy maintenance. The entire working portion of the hydrant can be removed from the reservoir without any excavation.

SPECIFICATIONS:

HOSE CONNECTION BACKFLOW PREVENTER (BFP)

- NIDEL® Model 37HF
- ASSE 1052
- Field Testable (see instruction sheet)
- Two Check Valves

OPTIONAL: ASSE 1057 listed - Consists of NIDEL® Model 34HF Single Check Vacuum Breaker Order example: S3-Bury Depth-SC

FEMALE INLET - 1" N.P.T. MIN PRESSURE - 20 psi

MAX PRESSURE - 100 psi

MAX TEMPERATURE - 120° F

Patent Information: http://www.woodfordmfg.com/Woodford/patents/

Installation and Troubleshooting Instructions see woodfordmfg.com or call 1-800-621-6032

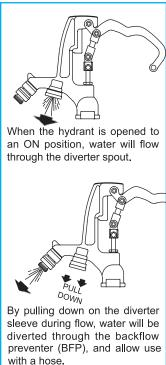
NOTICE

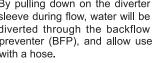
FOR WINTER USE: The hydrant must be operated at full flow, through the diverter, for a minimum of 30 seconds before and after each use to drain the hydrant and prevent freezing.

Backflow Protected Automatic Draining Freezeless

WOODFORD

Sanitary Yard Hydrant **Model S3**





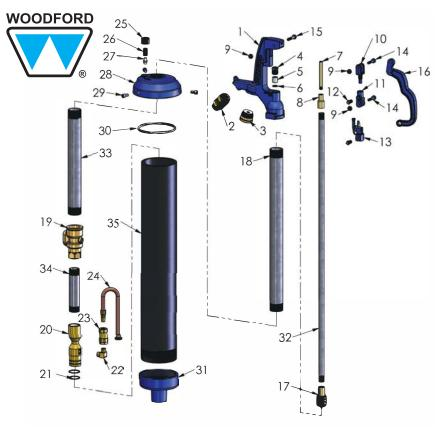


When the hydrant is closed to an OFF position, the diverter will automatically release, allowing the hydrant to drain into the reservoir. The hydrant will drain even if a pressurized or non pressurized hose is attached.



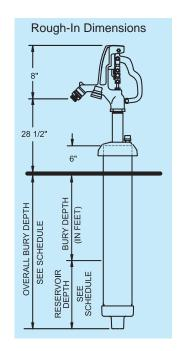
When ordering, specify bury depth.

©2021 WOODFORD Mfg. Rev. 09/21 Form No. S3.113



Bury Depth	1'	2'	3'	4' *	5' *	6' *	7' *
Reservoir Depth	10 1/2"	11 7/8"	13 1/4"	14 5/8"	16"	17 3/8"	18 3/4"
Overall Bury Depth	22 1/2"	35 7/8"	49 1/4"	62 5/8"	76"	89 3/8"	102 3/4"
Weight (lbs)	36	42	48	54	59	65	71

* Must ship by truck line due to length.



MODEL S3 PARTS LIST

MODEL S3 PARTS LIST							
ITEM	PART#	DESCRIPTION					
	15219	S3 Head Assembly					
1	40440	ncludes Items 1-16)					
2	10449 37HF-BR	Head 37HF Backflow Preventer					
3	15220	Diverter Assembly					
4	10100	Packing Nut					
5	10101	Packing					
6	10102	Packing Support Washer					
7	10104	Brass Rod Stem					
8 9	10011 10206	Reducing Coupling Hex Nut					
10	10444	Upper Link					
11	15211	Lower Link (with set screw 10019)					
12	10019	Set Screw					
13	15241	Cam and Clevis Assembly (blue)					
14 15	10020	Link Bolt Lever Bolt					
16	10021 10443	Lever					
17	10106	Plunger					
18	10285	Upper Pipe (21 5/16" Long)					
19	10017	Valve Body (1" NPT Inlet)					
20	15189	Venturi Assembly					
21 22	10321 10432	Valve Body O-Ring (2 Required) Brass Elbow					
23	10432	Check Valve					
24	15216	Siphon Tube Assembly					
25	10446	Vent Cap					
26	10445	3/8" Pipe Nipple					
27	15136	Snifter Valve					
28	15218 15218N	Casing Cover w/Warning Label Un-Threaded Casing Cover					
	1321011	w/Warning Label (Pre-Sept 2013)					
29	10409	Reservoir Clamp Screw (3)					
30	10410	Reservoir O-Ring					
31	10401	Inlet Casting					
32 OPERATING PIPE							
	10022	(Bury Depth & Length) 1' Bury (35 ½" Long)					
	10023 10024	2' Bury (47 ½" Long)					
	10025	3' Bury (59 ½" Long)					
	10026	4' Bury (71 ½" Long)					
	10027	5' Bury (83 1/2" Long)					
	10028	6' Bury (95 ½" Long)					
33	10029	7' Bury (107 ½" Long)					
33 1 ¼" LOWER PIPE (Bury Depth & Length)							
	10270	1' Bury (13 ¾" Long)					
	10271	2' Bury (25 ¾" Long)					
	10272	3' Bury (37 ¾" Long)					
	10273	4' Bury (49 ¾" Long)					
	10274 10275	5' Bury (61 ¾" Long) 6' Bury (73 ¾" Long)					
	10276	7' Bury (85 ¾" Long)					
34		ISION PIPE					
	(Bury Depth & Length)						
	10411	1' Bury (5 5/8" Long)					
	10412	2' Bury (7" Long) 3' Bury (8 3/8" Long)					
	10413 10414	4' Bury (9 ¾" Long)					
	10415	5' Bury (11 1/8" Long)					
	10416	6' Bury (12 ½" Long)					
	10417	7' Bury (13 7/8" Long)					
35		DIR PVC CASING					
	(Bury 10421	Depth & Length) 1' Bury (26" Long)					
	10421	2' Bury (39 ¼" Long)					
	10423	3' Bury (52 ¾" Long)					
	10424	4' Bury (66" Long)					
	10425	5' Bury (79 ½" Long)					
	10426	6' Bury (92 ¾ " Long)					
	10427 15201	7' Bury (106 ¼ " Long) Warning Label Kit					
	10201						
RK-Y1 Repair Kit (Includes Items 4-7 & 17)							
RK-SH	RK-SHL Repair Kit (Includes Items 9-15)						

For more information contact...

WOODFORD MANUFACTURING COMPANY, LLC.

2121 Waynoka Road, Colorado Springs, Colorado 80915 • Phone: (800) 621-6032 • Fax: (800) 765-4115 To view our complete product line visit: www.woodfordmfg.com or email: sales@woodfordmfg.com

©2021 WOODFORD Mfg. Rev. 09/21 Form No. S3.113