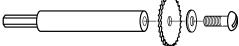
Internal Pipe Cutter

IC1S ITEM CODE 04501

IC3/4S ITEM CODE 04506



- · Saw tooth blade
- Cuts plastic pipe aggressively and cuts wood for sink lugs.

INSTRUCTIONS:

- 1. Wear safety glasses or full face protective gear.
- 2. Insert cutter into drill chuck and tighten securely.
- 3. DO NOT operate in reverse. Run drill forward only.
- 4. Insert blade into pipe to be cut off. Squeeze drill trigger to begin cut. Let blade penetrate completely through pipe wall. Be sure to hold drill straight at right-angle to pipe. Rotate 360° to complete cut.
- 5. Avoid blade contact with concrete or other hard objects as this will shorten blade life.
- 6. If excessive wear or damage occurs to the blade, replace immediately.

Replacement Blades

DESCRIPTION	ITEM CODE	I.D MINIMUM	QTY.
Saw Tooth Blade	es 04503	1 1/4"	2/pk.
	04508	3/4"	2/pk.
Abrasive Blades	04502	1 1/2"	5/pk.
		4 4 50	

Abrasive blades preferable for contact with concrete or other hard surfaces

Internal Pipe Cutter

INSTRUCTIONS:

1. Wear safety glasses or full face protective gear.

2. Insert cutter into drill chuck and tighten securely.

3. DO NOT operate in reverse. Run drill forward only.

4. Insert blade into pipe to be cut off. Squeeze drill

trigger to begin cut. Let blade penetrate completely

through pipe wall. Be sure to hold drill straight at

right-angle to pipe. Rotate 360° to complete cut.

5. Avoid blade contact with concrete or other hard

6. If excessive wear or damage occurs to the blade,

04503

04508

04502

Abrasive blades preferable for contact with concrete

ITEM CODE I.D MINIMUM

objects as this will shorten blade life.

replace immediately.

Replacement Blades

Saw Tooth Blades

Abrasive Blades

DESCRIPTION

IC1S ITEM CODE 04501

IC3/4S ITEM CODE 04506



· Saw tooth blade

for sink lugs.


Reed Manufacturing Company

1425 West 8th St., Erie, PA 16502 USA Phone: 800-666-3691 or 814-452-3691 Fax: 800-456-1697 or 814-455-1697

Internal Pipe Cutter

IC1S ITEM CODE 04501

IC3/4S ITEM CODE 04506



- · Saw tooth blade
- Cuts plastic pipe aggressively and cuts wood for sink lugs.

INSTRUCTIONS:

- 1. Wear safety glasses or full face protective gear.
- Insert cutter into drill chuck and tighten securely.
- DO NOT operate in reverse. Run drill forward only.
- 4. Insert blade into pipe to be cut off. Squeeze drill trigger to begin cut. Let blade penetrate completely through pipe wall. Be sure to hold drill straight at right-angle to pipe. Rotate 360° to complete cut.
- Avoid blade contact with concrete or other hard objects as this will shorten blade life.
- 6. If excessive wear or damage occurs to the blade, replace immediately.

Replacement Blades

DESCRIPTION	ITEM CODE	I.D MINIMUM	QTY.
Saw Tooth Blades	04503	1 1/4"	2/pk.
	04508	3/4"	2/pk.
Abrasive Blades	04502	1 1/2"	5/pk.
 Ahrasive hlades preferable for contact with concrete 			

or other hard surfaces



Reed Manufacturing Company

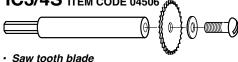
1425 West 8th St., Erie, PA 16502 USA Phone: 800-666-3691 or 814-452-3691 Fax: 800-456-1697 or 814-455-1697

810-54506

Internal Pipe Cutter

IC1S ITEM CODE 04501

IC3/4S ITEM CODE 04506



Cuts plastic pipe aggressively and cuts wood

Cuts plastic pipe aggressively and cuts wood for sink lugs.

INSTRUCTIONS:

- 1. Wear safety glasses or full face protective gear.
- 2. Insert cutter into drill chuck and tighten securely.
- 3. DO NOT operate in reverse. Run drill forward only.
- 4. Insert blade into pipe to be cut off. Squeeze drill trigger to begin cut. Let blade penetrate completely through pipe wall. Be sure to hold drill straight at right-angle to pipe. Rotate 360° to complete cut.
- 5. Avoid blade contact with concrete or other hard objects as this will shorten blade life.
- 6. If excessive wear or damage occurs to the blade, replace immediately.

Replacement Blades

DESCRIPTION	ITEM CODE	I.D MINIMUM	QTY.
Saw Tooth Blades	04503	1 1/4"	2/pk.
	04508	3/4"	2/pk.
Abrasive Blades	04502	1 1/2"	5/pk.
 Abrasive blades preferable for contact with concrete 			

or other hard surfaces

Reed Manufacturing Company

1 1/4"

3/4"

1 1/2"

1425 West 8th St., Erie, PA 16502 USA Phone: 800-666-3691 or 814-452-3691 Fax: 800-456-1697 or 814-455-1697

810-54506

QTY.

2/pk.

2/pk.

5/pk.

or other hard surfaces

Reed Manufacturing Company

1425 West 8th St., Erie, PA 16502 USA Phone: 800-666-3691 or 814-452-3691 Fax: 800-456-1697 or 814-455-1697

810-54506

Internal Pipe Cutter

IC1S ITEM CODE 04501



- · Saw tooth blade
- Cuts plastic pipe aggressively and cuts wood for sink lugs.

INSTRUCTIONS:

- 1. Wear safety glasses or full face protective gear.
- 2. Insert cutter into drill chuck and tighten securely.
- 3. DO NOT operate in reverse. Run drill forward only.
- 4. Insert blade into pipe to be cut off. Squeeze drill trigger to begin cut. Let blade penetrate completely through pipe wall. Be sure to hold drill straight at right-angle to pipe. Rotate 360° to complete cut.
- 5. Avoid blade contact with concrete or other hard objects as this will shorten blade life.
- 6. If excessive wear or damage occurs to the blade, replace immediately.

Replacement Blades

DESCRIPTION	ITEM CODE	I.D MINIMUM	QTY.
Saw Tooth Blade:	s 04503	1 1/4"	2/pk.
	04508	3/4"	2/pk.
Abrasive Blades	04502	1 1/2"	5/pk.

Abrasive blades preferable for contact with concrete or other hard surfaces




Reed Manufacturing Company

1425 West 8th St., Erie, PA 16502 USA Phone: 800-666-3691 or 814-452-3691 Fax: 800-456-1697 or 814-455-1697

810-54506

Internal Pipe Cutter

IC1S ITEM CODE 04501



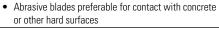
- · Saw tooth blade
- Cuts plastic pipe aggressively and cuts wood for sink lugs.

INSTRUCTIONS:

- 1. Wear safety glasses or full face protective gear.
- 2. Insert cutter into drill chuck and tighten securely.
- 3. DO NOT operate in reverse. Run drill forward only.
- 4. Insert blade into pipe to be cut off. Squeeze drill trigger to begin cut. Let blade penetrate completely through pipe wall. Be sure to hold drill straight at right-angle to pipe. Rotate 360° to complete cut.
- 5. Avoid blade contact with concrete or other hard objects as this will shorten blade life.
- If excessive wear or damage occurs to the blade, replace immediately.

Renlacement Rlades

	DESCRIPTION	ITEM CODE	I.D MINIMUM	QTY.
	Saw Tooth Blade	s 04503	1 1/4"	2/pk.
		04508	3/4"	2/pk.
	Abrasive Blades	04502	1 1/2"	5/pk.





Reed Manufacturing Company

1425 West 8th St., Erie, PA 16502 USA Phone: 800-666-3691 or 814-452-3691 Fax: 800-456-1697 or 814-455-1697