

# **Trench Drain TR1**

### The only injection molded Trench Drain

- Non-corrosive High Density Polyethylene.
- 235 p.s.i industrial strength
- H-20 wheel load rating

Comes completely assembled. One unit. One price. No Extras.

#### **Snap-on End Caps**

Simply remove an end cap, extend the trench to any length, and re-install the end cap.

#### Cut to Size


The trench may be field cut with a hand saw, and capped with a male end cap or a TR1-D4 End Drain

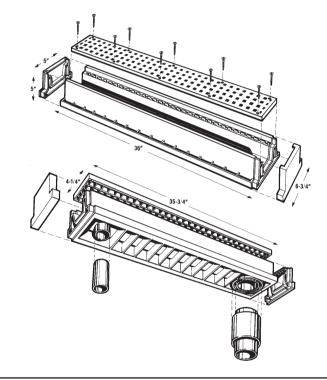
#### **Molded-In Ribs**

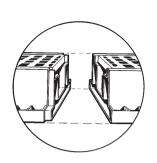
Provide exceptional vertical compression strength - unequaled by other trench designs.

#### **Choice of 3 Drains**

Three bottom drains are molded in. Knock-out membranes allow trench to be drained with 2" or 3" Schedule 40, or 4" SDR35 pipe.







#### Interlocking Molded Ends

No need to remove the grate during installation. Simply snap the trenches together for a Tuf-Tite<sup>®</sup> free-flowing fit.

#### **ADA Compliant Grate**

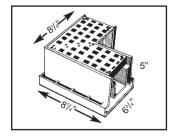
Safe, square 1/2" x 1/2" openings. Molded of specially formulated HDPE with no foam or fillers.

#### **Stainless Screws**

The grate is held in place with 10 Type A-SmS screws.

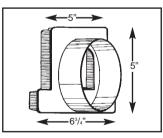
#### Americans With Disabilities Act

Regulation 4.5.4: If gratings are located in walking surfaces, then they shall have spaces no greater than 1/2" (13mm) wide in one direction. If gratings have elongated openings, then they shall be placed so that the long dimension is perpendicular to the dominant direction of travel.



#### TR1-90 Corner

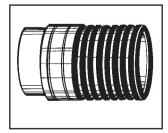
90° injection molded HDPE corner unit for Trench Drain. Molded interlocking ends for simple, snaptogether installation. Cornes assembled with grate and 6 Type A-SmS stainless screws. ADA compliant.



#### Optional End Drain TR1-D4

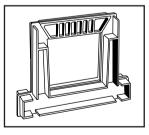
Male End Drain snaps on female end of Trench Drain. Accepts: • 4" SDR35-3034 pipe

- 4 3DR35-3034 pl
  4" 2729 pipe
- 4" corrugated pipe when used with an MF-4 pipe connector



#### **MF-4 Pipe Connector** To connect 4" corrugated pipe to the bottom of Trench Drain or to

the bottom of Trench Drain or to the End Drain TR1-D4. Provides a watertight fit.

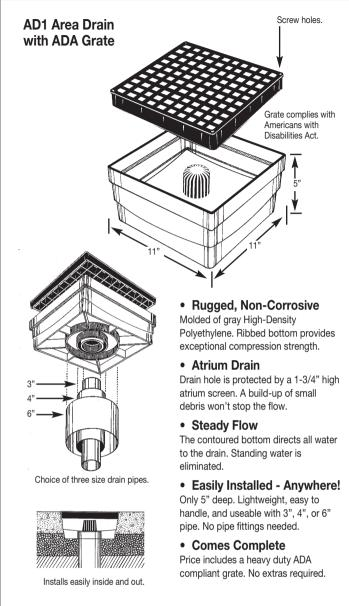


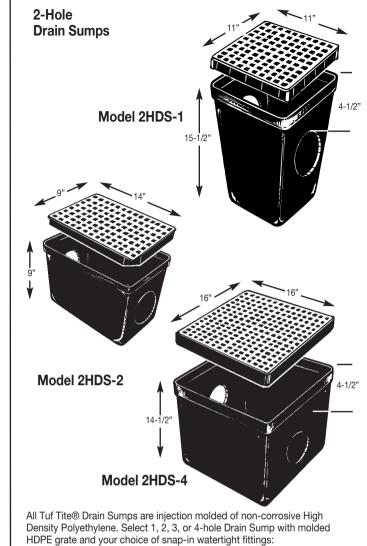
Gender Changer Changes male end to female (TR1-GCF) or female end to male (TR1-GCM)



# **A** TUF-TITE®

## **Drainage Products**





- •S-35 Yellow Seal for Thin Wall Pipe
- •S-40 Blue Seal for Schedule 40 Pipe
- •P-10 Orange Plug for unused holes.

